

MV4-D1280-L01-G2

The MV4 CMOS camera series was developed for advanced machine vision applications, motion analysis and demanding applications of optical metrology. The LUXIMA LUX1310 CMOS image sensor is optimized for high speed applications and is combined in this camera with an advanced feature set to reduce the amount of to be transferred.

Features

- LUXIMA LUX1310 CMOS image sensor
- 1280 x 1024 pixel resolution
- 85fps
- Global shutter
- 64 MByte internal memory

- Extended sensor and camera features
- 4x Isolated inputs or shaft encoder
- 3x Isolated outputs
- GigEVision interface
- PoE (Power Over Ethernet)







www.photonfocus.com 1/5

Quantum Efficiency Image Sensor

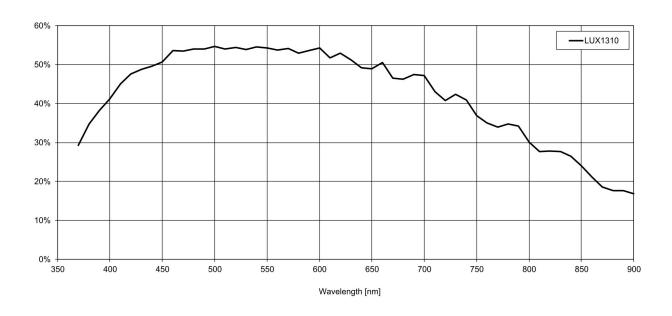


Image Sensor Specifications

Manufacturer / Type	LUXIMA, LUX1310	
Technology	CMOS	
Optical format	2/3"	
Optical diagonal	10.82mm	
Resolution	1280 x 1024	
Pixel size	6.6µm x 6.6µm	
Active optical area	8.45mm x 6.76mm	
Dark current	41100e-/s	
Read out noise	25e-	
Full well capacity / SNR	17ke- / 130:1	
Spectral range	Monochrome: < 350 to 950nm (to 10% of peak responsivity)	
Responsivity	Monochrome: 994 x 10 ³ DN / (J/m ²) @ 560nm / 8bit	
Quantum Efficiency	Monochrome: > 54%	
Optical fill factor	45 % (without micro lenses)	
Dynamic range	57dB	
Characteristic curve	Linear	
Shutter mode	Global shutter	

www.photonfocus.com 2/5

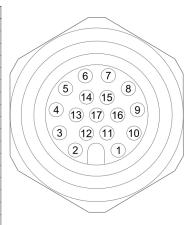
Camera Specifications

Interface		
Frame rate	85fps	
Pixel clock	80MHz	
Camera taps	1	
Greyscale resolution	8, 10 and 12 Bit	
Fixed pattern noise (FPN)	< 1DN RMS @ 8Bit	
Exposure time range	10μs - 186ms	
Analog gain	no	
Digital gain	0.1 to 15.99 (FineGain)	
Trigger Modes	Free running (non triggered), external Trigger, SWTrigger, Encoder	
Features	Linear Mode / multiple slope (High Dynamic Range Mode), Configurable	
	region of interest (ROI), up to 8 MROI, Two crosshair overlays for	
	measurements and adjustments, Temperature monitoring of camera, Low	
	trigger delay and low trigger jitter, Extended trigger input and strobe output	
	functionality, 4x Isolated inputs or shaft encoder A, B, Z, Y interface (RS422,	
	TTL, D-HTL, HTL), 3x Isolated outputs (2x open drain, 1x TTL highspeed)	
Operation temperature / moisture	0°C 50°C / 20 80 %	
Storage temperature / moisture	-25°C 60°C / 20 95 %	
Power supply	+12VDC (-10%) +24VDC (+10%)	
Power consumption	TBD	
Lens mount	C-Mount	
I/O Inputs	4x Isolated inputs or shaft encoder A, B, Z, Y interface (RS422, TTL, D-HTL,	
	HTL)	
I/O Outputs	3x Isolated outputs (2x open drain, 1x TTL highspeed)	
Dimensions	59 x 59 x 89.6 mm³	
Mass	392g	
Connector I/O (Power)	17-pol. M12	
Connector Interface	X-coded M12	
Conformity	CE / RoHS / WEEE	
IP Code	IP40	

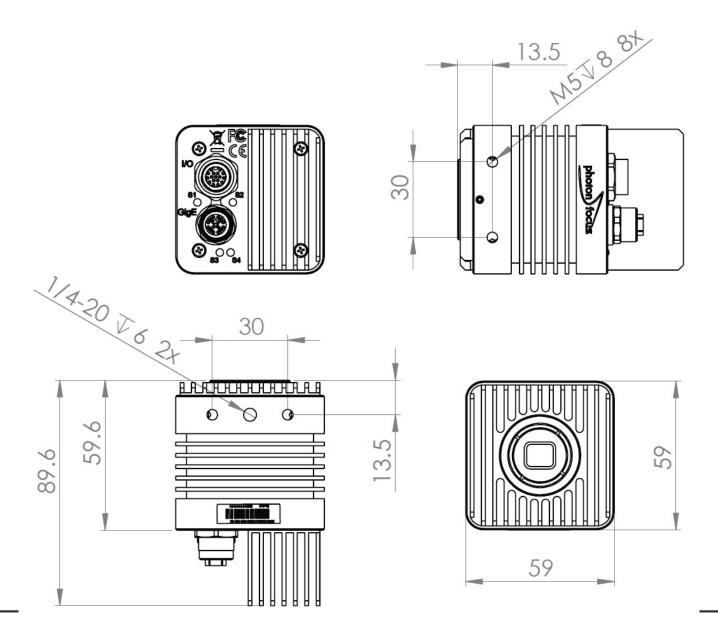
www.photonfocus.com 3/5

Connectors

Pin	I/O Type	Name	Description
1	PWR	CAMERA_GND	Camera GND, 0V
2	PWR	CAMERA_PWR	Camera Power
3	1	ISO_INC0_P / ISO_IN0	Isolated RS422/HTL positive differential or Isolated TTL/HTL single ended input
4	1	ISO_INC0_N / ISO_GND	Isolated RS422/HTL negativ differential input or ground
5	1	ISO_INC1_P / ISO_IN1	Isolated RS422/HTL positive differential or Isolated TTL/HTL single ended input
6	1	ISO_INC1_N / ISO_GND	Isolated RS422/HTL negativ differential input or ground
7	1	ISO_INC2_P / ISO_IN2	Isolated RS422/HTL positive differential or Isolated TTL/HTL single ended input
8	1	ISO_INC2_N / ISO_GND	Isolated RS422/HTL negativ differential input or ground
9	I	ISO_IN3	Isolated TTL input
10	0	ISO_OUT2	Isolated TTL output
11	PWR	CAMERA_GND	Camera GND, 0V
12	PWR	CAMERA_PWR	Camera Power
13	0	ISO_OUT0	Isolated open drain output
14	0	ISO_OUT1	Isolated open drain output
15	10	RS485_DATA_P	RS485 interface data positive polarity
16	10	RS485_DATA_N	RS485 interface data negative polarity
17	PWR	ISO_GND	Isolated I/O GND



Dimensions



www.photonfocus.com 4/5

MV4-D1280-L01-G2

Explanation

DN DigitalNumber (equals to LSB)

e Electrons

Order Information

MV4-D1280-L01-G2

GigE

Compatibility



Photonfocus AG Bahnhofplatz 10 CH-8853 Lachen SZ

Switzerland

Phone: +41 55 451 00 00 www.photonfocus.com info@photonfocus.com

www.photonfocus.com 5/5