

MV1-D2048x1088-3D03-760-G2

The 3D CMOS camera MV1-D2048x1088-3D03-760-G2 was developed for Laser triangulation systems with high triangulation rates

Features

- Detection of up to 2 laser lines (peak detector)
- 2D single line for 2D surface inspection and image overlay
- CMOSIS CMV2000 CMOS image sensor
- 2048 x 1088 pixel resolution
- Up to 10200fps @ 2048x23 pixels

- Global shutter
- Extended sensor and camera features
- A/B shaft encoder interface
- GigEVision interface
- Free GUI available (PF 3D Suite)







www.photonfocus.com 1/5

Quantum Efficiency Image Sensor

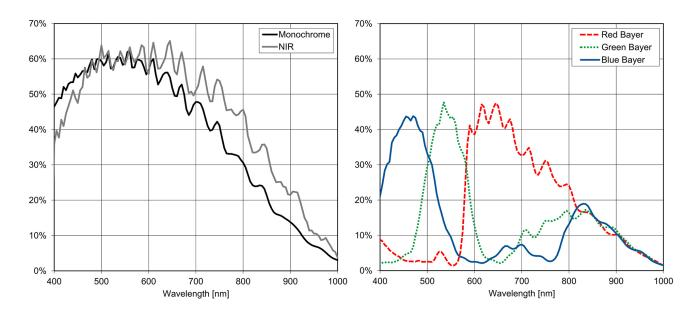


Image Sensor Specifications

Manufacturer / Type	CMOSIS / CMV20	000
Technology	CMOS	
Optical format	2/3"	
Optical diagonal	12.76mm	
Resolution	2048 x 1088	
Pixel size	5.5µm x 5.5µm	
Active optical area	11.26mm x 5.98m	nm
Dark current	125e ⁻ /s	
Read out noise	13e⁻	
Full well capacity / SNR	11ke ⁻ / 105: 1	
Spectral range	Monochrome:	< 350 to 950nm (to 10% of peak responsivity)
Responsivity	Monochrome:	1100 x 10 ³ DN / (J/m ²) @ 520nm / 8bit
Quantum Efficiency	Monochrome:	> 60%
Optical fill factor	42% without micro	lenses
Dynamic range	60dB	
Characteristic curve	Linear, Piecewise linear	
Shutter mode	Global shutter	

www.photonfocus.com 2/5

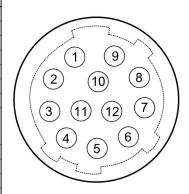
Camera Specifications

Interface	GigE
Frame rate	10200fps
Pixel clock	48MHz
Camera taps	2
Greyscale resolution	8Bit
Fixed pattern noise (FPN)	< 1DN RMS @ 8Bit
Exposure time range	13µs - 349ms
Analog gain	yes
Digital gain	0.1 to 15.99 (FineGain)
Trigger Modes	Free running (non triggered), external Trigger, SWTrigger, AB-Trigger
Features	Detection of up to 2 laser lines (peak detector), 2D single line for 2D surface inspection and image overlay, Linear Mode / multiple slope (High Dynamic Range), Configurable region of interest (ROI), Temperature monitoring of camera, Ultra low trigger delay and low trigger jitter, Extended trigger input and strobe output functionality, Isolated inputs (2 single ended, 2 differential) and outputs (2 single ended), A/B shaft encoder interface (RS-422 (G2 models) or HTL (H2 models)), Free GUI available (PF 3D Suite) for an easy system set up and visualisation of 3D scans
Operation temperature / moisture	0°C + 40°C / 20% 80%
Storage temperature / moisture	-25°C 60°C / 20% 95%
Power supply	+12VDC (-10%) +24VDC (+10%)
Power consumption	< 6W
Lens mount	C-Mount (CS-Mount optional)
I/O Inputs	2x Opto-isolated 2x RS-422 or HTL Opto-isolated for AB-Trigger
I/O Outputs	2x Opto-isolated
Dimensions	55 x 55 x 52mm³
Mass	265g
Connector I/O (Power)	Hirose 12-pole (mating plug HR10A-10P-12S)
Connector Interface	RJ-45
Conformity	CE / RoHS / WEEE
IP Code	IP40

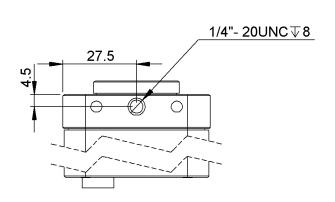
www.photonfocus.com 3/5

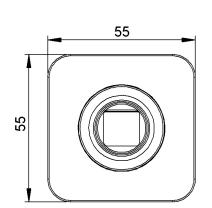
Connectors

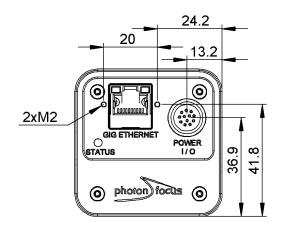
Pin	I/O Type	Name	Description
1	PWR	CAMERA_GND	Camera GND 0V
2	PWR	CAMERA_PWR	Camera Power 12V 24V
3	0	ISO_OUT0	Default Strobe out, internally Pulled up to ISO_PWR with 4k7 Resistor
4	1	ISO_INC0_N	INC0 differential input (G2: RS-422, H2: HTL), negative polarity
5	1	ISO_INC0_P	INC0 differential input (G2: RS-422, H2: HTL), positive polarity
6	PWR	ISO_PWR	Power supply 5V 24V for output signals
7	1	ISO_IN0	IN0 input signal
8	0	ISO_OUT1 (MISC)	Q1 output from PLC, no Pull up to ISO_PWR; can be used as additional output (by adding Pull up) or as controllable switch (max. 100mA, no capacitive or inductive load)
9	1	ISO_IN1(Trigger IN)	Default Trigger IN
10	1	ISO_INC1_N	INC1 differential input (G2: RS-422, H2: HTL), negative polarity
11	T	ISO_INC1_P	INC1 differential input (G2: RS-422, H2: HTL), positive polarity
12	PWR	ISO_GND	I/O GND 0V

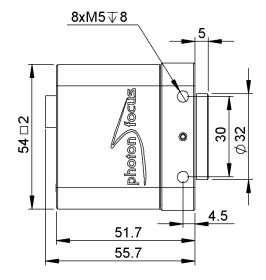


Dimensions









www.photonfocus.com 4/5

MV1-D2048x1088-3D03-760-G2

Explanation

DN	DigitalNumber (equals to LSB)
e ⁻	Electrons

Order Information

MV1-D2048x1088-3D03-760-G2-8	RS-422 Encoder Interface
MV1-D2048x1088-3D03-760-H2-8	HTL Encoder Interface
MV1-D2048x1088-3D03-760-G2-8-S10	RS-422, Scheimpflug Adapter
MV1-D2048x1088-3D03-760-H2-8-S10	HTL, Scheimpflug Adapter

Compatibility



Photonfocus AG

Bahnhofplatz 10 CH-8853 Lachen SZ Switzerland

Phone: +41 55 451 00 00 www.photonfocus.com info@photonfocus.com

www.photonfocus.com 5/5